Form 18411 December, 1929 PRINTED IN U.S A.

LIST of PARTS



MACHINE No. 148-6

THE SINGER MANUFACTURING COMPANY

From the library of: Superior Sewing Machine & Supply LLC

COPYRIGHT, U. S. A., 1922, 1925, 1926 AND 1929 BY THE SINGER MANUFACTURING CO. ALL RIGHTS RESERVED FOR ALL COUNTRIES

INDEX

PA	GE
Accessories	19
BELT GUARD.	20
FOOT LIFTER PARTS	20
Iron Base	19
Machine No. 148-5.	7
Numerical List of Parts	23
TAPE HOLDERS	21
THREAD UNWINDER	21

INSTRUCTIONS FOR ORDERING

In ordering from this list, use ONLY the part NUMBER in the FIRST column.

The number stamped on a Sewing Machine part is in every case the number of the single part only.

Every combination of parts sent out as such has its specific number, which, although not stamped on the parts, must be used when ordering the combination.

Each number always indicates the SAME PART in whatever list it appears, or for whatever machine.

The letters after some of the numbers indicate the style of finish only, as follows:

A—Hardened, Polished, Nickel Plated and Buffed B—Polished, Nickel Plated and Buffed

C-Hardened Only D-Polished Only

E—Soft, Not Polished F—Hardened and Polished

H-Blued

J-Nickel Plated Only

K-Hardened and Nickel Plated

K—Hardened and Nic L—Brass Plated M—Oxidized N—Japanned, Dull P—Japanned, Bright R—Merlized T—Copper Plated

T. A.—Hardened, Polished, Copper and Nickel Plated and Buffed.

T. B.—Copper and Nickel Plated and Polished. T. J.—Copper and Nickel Plated Only.

T. K.—Hardened, Copper and Nickel Plated.
T. M.—Copper Plated and Oxidized.
T. L.—Copper and Brass Plated.
U—Zinc Plated
V—Silver Plated

W-Polished and Nickel Plated

Z.—Chromium Plated
Z. B.—Polished, Nickel Plated, Buffed and Chromium Plated
Z. J.—Nickel and Chromium Plated.

These letters MUST BE USED when they appear in the list; and AFTER the number as in the list.

In this series:


1 to 1500 and 50001 to 51500 are Screw Numbers. 1501 to 1800 and 51501 to 51800 are Nut Numbers. 1801 to 2000 and 51801 to 52000 are Roller Numbers. 2001 to 50000 and 52001 and upward are numbers of Machine Parts.

The figures in the second column refer only to the plates, illustrating the parts, and are NOT TO BE USED in ordering.

Parts marked with an asterisk (*) are furnished only when repairs are made at factory.

When ordering parts which differ as to Gauge (the distance between seams) the Gauge, as well as the Number must be given on order.

LIST OF PARTS COMPLETE FOR



MACHINE No. 148-6

FOR SHOE STAYING. TWO NEEDLES, TWO LOOPERS, DOUBLE CHAIN STITCH. GAUGES $\frac{1}{8}$, $\frac{3}{16}$, $\frac{7}{32}$, $\frac{1}{4}$, $\frac{9}{32}$ AND $\frac{5}{16}$ INCHES. DROP FEED, FOOT LIFTER.

FORMERLY 148 SV 4 MACHINE

NO.	PLATE			N	AME		
*128001		Arm.					
54913	9119	"	Back	Cover			
54914		Arm	Back	Cover	comp	lete, Nos.	1538D,
		50	223, 5	54913,	54915,	54916 at	nd two
		14	43p				
54915	9101	Arm	Back	Cover	Latch	with 9111	E
502231	9117	"	"	"	"	Hinge Sc	rew
911E	9101	"	"	"	"	Screw	Stud
1538r	9101	"	"	"	"	"	"
		Th	numb	Nut			
54916	9101	Arm	Back	Cover	Spring	g	
14431	9101	"	"	"	"	Screw	
54897	9101	"	Oil C	up			

NO. PLATE	NAME
128002 9119	Arm Rock Shaft
12 8003 9101	" " Bushing (back)
437c 9118	" " " Set
	Screw
128004 9101	Arm Rock Shaft Bushing (front)
888c 9118	" " " Set
0000 0110	Screw
54919 9101	Arm Rock Shaft Bushing (intermediate)
50224c 9118	" " (" (" (" ("
302240 9118	
F1001 0101	Set Screw
54921 9101	Arm Rock Shaft Collar with two 456c
456c 9101	Set Screw
128262 9122	" " Crank (back) with two
	50083c, for 128264
128006 9122	Arm Rock Shaft Crank (back) with two
	50083c, for 128021
50083c 9701	Arm Rock Shaft Crank (back) Set Screw
128007 9109	" " (front) with two
	50135c
50135c 9701	Arm Rock Shaft Crank (front) Set Screw
56016 9150	" Side Cover
286р 9118	" " Thumb Screw
128264 9150	Crank Connecting Rod complete, Nos.
	217р, 1722е, 1723е, 54616, 54925,
	55034 and 128267
*54925	Crank Connecting Rod (rod only)
51043c 9122	" " Ball Screw Stud
1597E 9118	" " " " " " "
	Nut
67425 9122	Crank Connecting Rod Ball Screw Stud
	Nut Lock Washer
*54612	Crank Connecting Rod Cap (lower)
896E 9117	" " " " "
0002 01	Screw
*128265	Crank Connecting Rod Cap (upper)
171E 9117	" " " " " "
	Screw
*54614	Crank Connecting Rod End Bearing
	(lower)
*128266	Crank Connecting Rod End Bearing
	(upper)
*54616	Crank Connecting Rod Head (lower), Nos.
	54612, 54614 and two 896E
*128267	Crank Connecting Rod Head (upper)
	Nos. 51043c, 128265, 128266 and two
	171E

NO. PLATE	NAME
1722E 9122	Crank Connecting Rod Nut (lower)
1723E 9122	" " " (upper)
55034 9101	" " Position Plate
217p 9117	" " " " " "
2170 9117	Screw
*100000	Cylinder with 452c, 460c, 50150c, 54664,
*128309	
	128032, 128033 and two 391p
54620 9101	Cylinder Dowel Pin
128310 9150	" End Cover
128311	Cylinder End Cover complete, Nos.
	128128, 128310, 128312, two 233D,
	1477D, 128013, 128313, three 1231J
	and four 405D
128312 9701	Cylinder End Cover Cap
1477р 9701	" " Screw
128013 9101	" " Lock Spring
405p 9118	" " " " Screw
*54625	" " Slide (back)
128128 9102	" " " 54625
120120 9102	with 54627 and 55165
50000 0117	Cylinder End Cover Slide (back) Stop
50999г 9117	
*****	Screw
*55165	" " " Hinge
54627 9102	
	Pin
1231л 9118	Cylinder End Cover Slide (front) Screw.
128313 9700	" " Tape Guide
233р 9117	" " " Screw
128014 9150	" Rock Shaft
128015 9102	" " Bushing (back)
1125c 9118	. " " " Set
	Screw
128016 9102	Cylinder Rock Shaft Bushing (front)
220p 9117	" " " " Set
	Screw
128017 9102	Cylinder Rock Shaft Crank with two
	1253c
1253c 9102	Cylinder Rock Shaft Crank Set Screw
128018 9102	" " Connection with
120010 5102	128019, 128020 and two each 152E and
	175E
128124	Cylinder Rock Shaft 128018 with 128014,
120124	128038 and 128041
*100010	Cylinder Rock Shaft Connection Cap
*128019	
150-0100	(large)
152E 9102	Cylinder Rock Shaft Connection Cap
	(large) Screw

NO. PLATE	NAME
*128020	Cylinder Rock Shaft Connection Cap
	(small)
175E 9102	Cylinder Rock Shaft Connection Cap
	(small) Screw
128021 9150	Cylinder Rock Shaft Connecting Rod
	complete, Nos. 1722E, 1723E, 128022,
	128025 and 128026
128022	Cylinder Rock Shaft Connecting Rod
	(rod only)
50730c 9102	Cylinder Rock Shaft Connecting Rod
1001 0110	Ball Screw Stud (lower)
1664E 9118	Cylinder Rock Shaft Connecting Rod
50731c 9102	Ball Screw Stud (lower) Nut
507510 9102	Cylinder Rock Shaft Connecting Rod
1597E 9118	Ball Screw Stud (upper)
100/12 0110	Ball Screw Stud (upper) Nut
*128023	Cylinder Rock Shaft Connecting Rod
	Cap (lower)
171E 9117	Cylinder Rock Shaft Connecting Rod
	Cap (lower) Screw
*54613	Cylinder Rock Shaft Connecting Rod
	Cap (upper)
171E 9117	Cylinder Rock Shaft Connecting Rod
*******	Cap (upper) Screw
*128024	Cylinder Rock Shaft Connecting Rod
*55020	End Bearing (lower)
*55032	Cylinder Rock Shaft Connecting Rod
125601	End Bearing (upper) Cylinder Rock Shaft Connecting Rod
120001	End Bearing (upper) 55032 with 54613
	and two 171E
128025	Cylinder Rock Shaft Connecting Rod
	Head (lower), Nos. 50730c, 128023,
	128024 and two 171E
128026 ——	Cylinder Rock Shaft Connecting Rod
	Head (upper), Nos. 217p, 50731c, 55034
	and 125601
1722E 9122	Cylinder Rock Shaft Connecting Rod
	Nut (lower)
1723E 9122	Cylinder Rock Shaft Connecting Rod
	Nut (upper)
55034 9101	Cylinder Rock Shaft Connecting Rod
0.5	Position Plate
217р 9117	Cylinder Rock Shaft Connecting Rod
	Position Plate Screw

NO. PLATE	NAME
128027	Cylinder Rock Shaft Eccentric
50589c 9109	" " Regulating Screw
	Screw
198 _D 9109	Cylinder Rock Shaft Eccentric Set Screw
134р 9117	" Screw
128314 9700	" Tape Guide (back) with 811E
	and 128315
128315 9700	Cylinder Tape Guide (back) Roller
811E 9700	" " " " Screw " Screw
224л 9700	
128316 9700	" " (front)
337л 9131	" " " Screw
128028 9102	" Thread Eyelet
128139	" " 128028 with
120100	128166
1402p 9117	Cylinder Thread Eyelet Screw
128030 9102	" " Guard
1302p 9118	" " Screw
128031 9103	" " Tube
128032 9103	" Top Cover (back)
54664 9109	" " " Hinge Pin
460c 9118	" " " Hinge Pin " " " "
460C 9118	
100000 0100	Set Screw
128033 9103	
	and 128034
391р 9118	Cylinder Top Cover (front) Screw
128034 9109	" " " Spring " " " Screw
233р 9117	
128317 9150	Face Plate
128318	Face Plate complete, Nos. 621p, 55184
	and 128317
46111 9102	Face Plate Pin
55184 9101	" " Thread Guide
621p 9118	" " " Screw
286р 9118	" " Thumb Screw
50732c 9117	Feed Adjusting Screw (eccentric)
1735л 9118	" " Nut
128319 9700	" Dog, 16 teeth (18 teeth to the inch)
50128c 9117	" " Screw
128038 9112	" Connecting Rod with 128039 and
	two 896E
*128039	Food Connecting Rod Can
896E 9117	. " " " Screw
*128040	" Eccentric
128041 9109	Feed Eccentric (adjustable) complete,
	Nos. 198p, 50589c, 128027, 128040 and
	128174

NO.	PLATE			NAM		
*128174		Feed	Eccent	ric Body	y with	two 1143c
	9109	"	"		200 20	rew
128042	9109	"				1 two 462c
128122		"	"	"		42 with 54953
4620	9118	"	"	"	Set S	Screw
128043	9112	**	"	Lever.		
54953	9109	"	"	" (Connect	ting Rod with
		549	940 and	two 896	BE	
*54940		Feed	Lifting	Lever C	Connect	ting Rod Cap
896E	9117	"	"	"	"	" "
		Scr	ew			
50997c	9117	Feed	Lifting 1	Lever Co	nnecti	ng Rod Hinge
		Ser	ew (ecc	entric).		
1722E	9122	Feed	Lifting	Lever Co	nnecti	ng Rod Hinge
		Ser	ew Nut		,,,,,,,,,,,,,,,,,,,,,,,,,,,,,,,,,,,,,,,	
128044	9102	Feed	Lifting	Lever I	lingo I	Pin
452c		"	"	"	"	" Set Screw
128045	9109	"	Porulo	or		set screw
54958	9102	"	"	Enior	tion Cla	
128046	9109	"	"	Price	de non	ring
128047	9150	"	"	Paw	with	two 453c
448c		"	"	"	Lever	with 448c
		"	"	"	"	Set Screw
128048	9102	"	"	"	"	Stud
42833	9102	"	"			" Spring
	9701	"	"	"	Set Se	erew
128049	9102			"	Shaft.	
128050	9112	"	Rod			
128051	9102	"	" Co			(left)
128052	9102	"	"	"	"	(right)
50733c	9117	"	"	"	"	Hinge Screw
1735л	9118	"	"	"	**	
		Nu	t			
128053	9111	Feed	Rod Hi	nge Bra	cket w	ith 50150c
128054	9111	"	"		" Н	inge Pin
50150c	9701	"	"			" " Set
		Scre	ew			
128055	9102	Feed :	Rod Hi	nge Pin.		
50150c	9701	"	"		Set Sc	rew
*128334		Hand	Wheel.			
128335	9137	Hand	Wheel	and Pul	llev co	mplete, Nos.
		128	334, 128	3337 and	two 5	60084c
50084c	9122	Hand	Wheel	and Pul	lev Set	Screw
128336	9143	"		" "		aft
128340		"	"		6 6	128336
		with	54616			
128125		Hand	Wheel	and P	ıllev S	haft 128340
		with	12804	5 19819	2 and	128124
		11 101	LACOUT	9 12012	and .	120121

NO.		PLATE			NAMI	2		
5496	8	9112	Hand '	Wheel	and Pul	lley Sh	aft	Bushing
			(righ	t)				
4112	8	9111	Hand '	Wheel	and Pul	lev Sha	aft	Bushing
			(righ	t) Oil	Pad (bra	ided co	otto	n).
88	80	9118	Hand	Wheel	and Pu	llev Sh	oft	Bushing
00	00	0110			Screw			
12838	0	9701	Hand T	Whool	and Pu	llor Ch	. Ct	Tlan and
12000	0	9701	Dana	in a (1.	and ru.	ney Sn	art	rianged
4000	_	0111	Bush	ung (16	eft)			
4236	9	9111			and Pul			
			Bush	ung (le	ft) Oil Pa	ad (bra	idec	l cotton)
44	5c	9122	Hand	Wheel	and Pul	ley Sh	aft	Flanged
			Bush	ing (le	eft) Set S	crew		
15	0 _D	9701	Hand V		and Pull	ey Sha	ft S	crew
5497	0	9101	"	"	" "	"	V	Vasher
12805	8	9110	Looper	(back)			
12805	9	9110	"	"	Carrier	with 1	454	C
145	4c	9110	"	"	"	Clami	oing	Screw.
12806	0	9110	"	(front	j)		9	,
12806		9110	**	"	Carrie	with 1	1454	łc
		9110	"	"	"	Clama	nine	Screw.
		9118	"	Canon		Claim	bing	, berew.
	-	9118		D (
5470	200	9112	Needle	Bar (hollow)			
5484	0				complete			
	4		5484	7				
5471		9111			Bushing (
		9118	"	"	"	"	Set	Screw
5471	0	9111	"	"	" (upper).		
56	3c	9118	"				DCC	DUICH
*5471	1	9111	"	" C	onnectin	g Link		
12812	6		"	"	"	"	547	711 with
			54713	2 and	128118			
5471	2	9110	Needle	Bar C	onnectin	g Link	Hir	ge Stud
152		9118	"	"	"	"		"
			Nut.					
12811	7	9111	Needle	Bar C	onnectin	o Stud	wit	h 207E
		9111	"	"	"	"	Cli	amping
20	. 12	0111	Sarar					
12811	Q		Noodlo	Bor (Connecti	nor Stu	d 00	mploto
12011	0				, 1332 _D			
					128120.			
10011	0	0111	1281	D II	1 1 7			
12811		9111	Needle	Bar 1	hread R	etainer.		
12812		9701	"	"	,,		B	racket
22	UD	9117						
7250		202000	Screv	v				
5471		9111		Bar	Thread	Retai	ner	
133	2 _D	9117	"	"	"	"		"
			Screv	v				

NO.	PLATE	NAME
54847	9111	Needle Clamp with 46478 and two 1498F
46478	9111	" "Thread Guide
128062	9111	" Guard (back) for ¼ in. gauge and
128002	9111	below
128256	9701	Needle Guard (back) for $\frac{9}{32}$ in. and $\frac{5}{16}$ in.
128250	9701	gauges
000,	9117	Needle Guard (back) Screw
128063	9111	" (front) for ¼ in. gauge
128003	9111	and belowgauge
100057	9701	Needle Guard (front) for $\frac{9}{32}$ in. and $\frac{5}{16}$ in.
128257	9701	gauges
000.	9117	Needle Guard (front) Screw
	9111	" " Holder
54977		" " Screw
	9117	" Set Screw
14981	9111	Presser Bar (lower)
55084		" " Bushing
128064	9111	" " Set Screw
	9118	" (upper)
128065	9150	" " Guide Bracket with
128066	9110	440c
110	0701	Presser Bar (upper) Guide Bracket Set
4400	9701	Screw
128067	9701	Presser Bar Connecting Bracket with
128007	9701	448c and 453c
110	9701	Presser Bar Connecting Bracket Set
4480	9701	Screw (long)
4536	9701	Presser Bar Connecting Bracket Set
1000	5 5101	Screw (short)
128068	9110	Presser Bar Lifter
128069	9110	" " Connecting Link
501161		
001101	· OLLI	Hinge Screw (long)
1081	9117	Presser Bar Lifter Connecting Link
1001		Hinge Screw (short)
504150	9117	Presser Bar Lifter Hinge Screw
2269	9110	" " Stop Pin (lower)
2049	9110	" " " (upper)
128070	9103	" " Lifting Lever
128071	9112	" " Extension
	9117	
19		Screw
8661	9117	Presser Bar Lifting Lever Hinge Screw
1841	9110	" " Stop Screw
128072	9103	" " Spring (flat)
54722	9111	" " Stud
26276	9121	" Foot Hinge Pin

NO. FLATE	NAME
128320	Presser Foot Plate
54819	" " Shank
128321 9700	Presser Foot (hinged) complete, for 1/8 in.
	to 5 in. gauges, Nos. 26276, 54819.
	128320 and two each 3371 and 128322
128322 9700	Presser Foot Needle Guard
337л 9131	" " Screw
190р 9117	" " Screw
50132w 9118	Pressure Regulating Thumb Screw
1543w 9118	" " Lock
201011 0110	Nut
*128337	Pulley, 2½ in. diam.,
128075 9110	Tension (under thread) Bracket
176p 9117	" " Screw
2102 9131	" " Disc
51570c 9131	" " Disc
51570C 9151	Regulating
100000 0001	Thumb Nut
128076 9701	Tension (under thread) Releaser
233р 9117	Adjust-
	ing Screw
50076р 9117	Tension (under thread) Releaser Hinge
	Screw
32572 9131	Tension (under thread) Releasing Disc
128077 9103	" " Lever
63824 9131	u u u u
	Spring
1144р 9117	
	Spring Screw
128078 9131	Tension (under thread) Releasing Pin.
50326c 9131	" " Screw Stud
59539	
	50326c with 51570c
59534 9131	Tension (under thread) Spring
59537 9131	" " Bushing
00001 0202	(large)
59538 9131	Tension (under thread) Spring Bushing
00000 0101	(small)
17547 9131	Tension (under thread) Thread Guide
128079 9103	" (upper thread) Bracket with two
120079 9105	447c
376р 9118	Tension (upper thread) Bracket Screw.
128080 9701	" " " Thread
120000 9701	Eyelet (double)
330р 9118	Tongion (unnon three d) Decel (171)
990D 9118	Tension (upper thread) Bracket Thread
100001 0101	Eyelet Screw
128081 9131	Eyelet Screw. Tension (upper thread) Bracket Thread Eyelet Screw Washer

NO. PLATE	- NAME
2102 9131	Tension (upper thread) Disc
51570c 9131	Regulating
00400 0101	Thumb Nut
32572 9131	Tension (upper thread) Releasing Disc
128078 9131	1 111
54989 9702 128082 9702	" " " Shaft
128082 9702	Crank with 452c
54873 9702	Tension (upper thread) Releasing Shaft
01010 0102	Crank Link
110c 9117	Tension (upper thread) Releasing Shaft
	Crank Link Hinge Screw
452c 9122	Tension (upper thread) Releasing Shaft
	Crank Set Screw
128165 9702	Tension (upper thread) Releasing Shaft
	Spring
316c 9118	Tension (upper thread) Releasing Shaft
	Stop Screw
1547л 9118	Tension (upper thread) Releasing Shaft
***************************************	Stop Screw Nut
50326c 9131	Tension (upper thread) Screw Stud
59539	
59536 9131	50326c with 51570c
59537 9131	" " Bushing
03031 3131	(large)
59538 9131	Tension (upper thread) Spring Bushing
00000 0101	(small)
17547 9131	Tension (upper thread) Thread Guide
128083 9143	" Releasing Arm with 51818
128084 9143	" " Connecting Rod
1521E 9118	
	Nut
1131c 9117	Tension Releasing Arm Hinge Screw
51818 9701	" " Roller and Screw
	Stud
128085 9110	Thread (under) Eyelet
620c 9118	" Set Screw
128086 9702	Nipper Cam with 01121
	and two 465c
128087	Thread (under) Nipper Cam Oil Pad
	(felt)
128088	Thread (under) Nipper Cam Oil Pad
	Holder
128089 9110	Thread (under) Nipper Cam Oil Pad
	Holder 128088 with 128087

		PLATE			NAME		
		9702					et Screw.
	128090	9110	"	"	"		(lower)
	128091	9702	"	"	"	"	(upper)
	334D	9118	"	"	"	"	Screw
	128092	9115	"	"			
	229p	9117	"	"	"		ing Screw
	61121	9115	"	"	"		on Pin
	128238	9702	- "	"	Protect		
	228p	9702	"	"			w
	128166	9102	"	"			h 128094,
		0.00	12809	5. 12816			D
	128167	9102					read Re-
	120101	0102					
	128094	9102	Throad	(under)	Sopore	ton Th	read Re-
	120094	9102	Inread	(under)	Separa	ttor In	read Re-
	796-	0100	tainei	(right)			
	720D	9102	Inread	(under)	Separa	itor In	read Re-
	100005	0100	tainer	Screw.			
	128095	9102	Thread				ead Guide
	128096	9115	"	"	Take-u		wo 465c.
	*128243	9143					e
	128298						complete,
			Nos.	128105,	128243	and 128	3299
3	128299	9143	Thread	(under)	Take-	ap Fran	ne Cover
			with .	50150c.			
	128105	9115					ne Cover
			Hinge	Pin			
	50150c	9701	Thread	(under)	Take-1	up Fran	ne Cover
			Hinge	Pin Set	Screw.		
	1149 _D	9702	Thread	(under)	Take-u	p Fram	e Screw
	128246	9702	"	"	"	Knife	
	128247	9702	"	"	"	"	Holder
		0.01	with 4	465c			
	185p	9117	Thread	(under)	Take-1	in Knit	fe Holder
	1000	011.					
	465c	9709	Thread	(under)	Taken	Knife	Set Screw
	465c		"	(under)	"	Sot So	rew
	128097	9111	"	"	"		er
	128098	9111	"	"	"	Stript	Bracket
	1364c	The state of the s	"	"	"	"	bracket
	1304C	9117					
	000	0110	Screw	(1)	T-1		
		9118	Thread	(under)	Take-u	p Strip	per Screw
	128081	9131					
	100000	0445					
	128099	9115					ad Guard
			with :	220D			
	128100	9115					ad Guard
			Brack	cet			

NO. PLATE	NAME
1364c 9117	Thread (under) Take-up Thread Guard
20010 011.	Bracket Screw
1137E 9118	Thread (under) Take-up Thread Guard
	Hinge Screw
128101 9111	Thread (under) Take-up Thread Guard
	Spring
335р 9118	Thread (under) Take-up Thread Guard
	Spring Screw
220ь 9117	Thread (under) Take-up Thread Guard
	Stop Screw
128106 9115	Thread (upper) Controller
125564 9115	Lever with
T4070 0140	50138F
54879 9143	Thread (upper) Controller Lever Con-
999г 9117	nection
999F 9117	nection Hinge Screw (lower)
999F 9117	Thread (upper) Controller Lever Con-
555F 5111	nection Hinge Screw (upper)
1700E 9118	Thread (upper) Controller Lever Con-
2,001 0210	nection Hinge Screw (upper) Nut
125566 9115	Thread (upper) Controller Lever Hinge
	Stud
465c 9702	Thread (upper) Controller Lever Hinge
	Stud Set Screw
125567 9115	Thread (upper) Controller Lever Post
	with 465c
443c 9118	Thread (upper) Controller Lever Post
*****	Set Screw
50138F 9115	Thread (upper) Controller Set Screw
128107 9115 128108 9115	" " Thread Guide
128108 9115	
175F 9102	Post Thread (upper) Controller Thread Guide
175F 9102	Post Set Screw
226р 9117	Thread (upper) Controller Thread Guide
2202 0111	Screw
128109 9115	Thread (upper) Check Spring (left)
2127 9115	" " " Ad-
	justing Plate
226р 9117	Thread (upper) Check Spring (left) Ad-
	justing Plate Screw
128110 9115	Thread (upper) Check Spring (right)
128111 9115	
996- 0117	Adjusting Plate
226р 9117	Thread (upper) Check Spring (right)
	Adjusting Plate Screw

NO.	PLATE			NAM	Œ		
128112	9101	Thread	(upper)	Chec	k Sı	oring Re	egulating
4470	9118						egulating
		Stud	Set Scre	ew			
128324	9702	Thread	(upper)	Oil C	Cup	with 12	8325
128325	9702	**	"	"	"	Pad (fe	elt)
337л	9131	"	"	"	"	Screw.	
125568	9101	"	"	Take	e-up		
217 _D	9117	"	"	"	•		
128113	9101	"	"	"			er
128114	9101	"	"	"		"	Bracket
1492p	9117	"	"	"			"
		Screw	T				
226p	9117						
128326	9700						327 and
							o $\frac{5}{16}$ in.
128327	9700						
128328	9700	"		"	")
226p	9117	"	"		"		
1319F	9118	"	" Se	rew.	200 000		

IRON BASE

NO.	PLATE			NAMI	Ð		
128116	9119	Machine	Base	with	304c, 3	307c,	448c,
		1513л,	27795	, two	each 9	35D,	42088,
					ood scre		
		No. 13	2				
42088	9121	Machine	Cushi	on (fel	t)		
9351	9121	"	"		ew		
66707	9121	"	"	"	Was	her	
304c	9121	"	Screw	Centr	e (left).	, .	
1513л	9121	"	"	"	"	Nut.	
307c	9140	"	"	"	(right)	
4480	9701	"	"	"	**	Set	Screw
27795	9140	"	"	"	"	"	"
		Washe	er				

ACCESSORIES

NO.	PLATE		N	AME	
1407л	5563	Machine	Thumb	Screw,	for 3 in. table
1408л	5563	"	"	"	" 2 in. table
14063	9140	"	"		Spring
9842	9121	"	"	"	" Washer

NO.	PLATE	NAME
120344	6375	Oiler (copper plated) with 120345
120345	6375	" Spout, 5 in. long
26026	6375	Screw Driver (large)
26485	6375	" " (small)
120341	6375	Tweezers (curved)
4822	6375	Wrench for 1521 and 1547
8908	6375	" " 1664, 1722 and 1723
8909	9140	" " 1513

BELT GUARD

NO.	PLATE			NA	ME
128171	9119	Belt	Guard	(lower)	
128172	9119	"	"		
63505	9121	"	"	"	Hinge Pin
743382	9121	"	"	"	Lock Spring
2273	9121	"	"	"	" Position
		Pi	n		
3310	9118	Belt	Guard	(upper)	Lock Spring Screw.
128173	-	Belt	Guard	comple	ete, Nos. 331p, 2273,
		63	505, 13	28171,	128172, 743382, and
		th	ree woo	od screw	s 1 in. No. 10

FOOT LIFTER PARTS

NO.	PLATE	NAME
6439	-	Chain, 36 in. to 45 in., with 56864 and 56865
	Note:	When ordering No. 6439 give length required.
4879	9121	Chain Connecting Link
56864	9121	" Hook (large)
56865	9121	" " (small)
126249	9137	Treadle
4882	9121	" Shaft
126250	9140	" Spring
126251	9137	" Stand
126252	9137	Treadle complete, Nos. 4882, 126249 to 126251 and two wood screws 1 in. No.
		16

TAPE HOLDER

(5 IN. DIAM.)

NO.	PLATE			NAME				
36795	2116	Tape	Holder	Body				
36796	2116	"	"	Cover				
551	9701	"	"	" Hi				
28994	2116	Tape		(5 in. dia				
		unc	ler the	bench, 1	Nos.	55D,	36	795,
		367	'96 and	two wood	screv	ws 11/4	in.	No.
		10.						

THREAD UNWINDER

FOR FOUR SPOOLS

NO.	PLATE	NAME
225395	8953	Spool Rest (for two spools) with 201018c
225388	8953	" " Rod
2003830	9140	" " Set Screw
2010180	9140	" " Set Screw
202490	8953	" Stand with 200383c
225391	8953	Thread Guide
201696л	9140	" " Lock Nut
225392	8953	" Rod with 208E and 225393
208E	9117	" " Screw
225393	9140	" " Washer
225398	8953	Thread Unwinder complete, Nos.
		201696J, 202490, 225388, 225392, two
		225395, four 225391 and three wood
		screws 7/8 in. No. 12
27739	7234	Thread Cone (wood) for large cones
225390	7234	" Holder, for inverted cones

Note: Nos. 27739 and 225390 are used with, but not included in 225398

FOR MACHINE No. 148-6

NUMERICAL LIST OF PARTS

NO. PLATE	NAME
55 _D 9701	Tape Holder Cover Hinge Screw for 28994
108F 9117	Presser Bar Lifter Connecting Link Hinge
	Screw (short)
110c 9117	Tension (upper thread) Releasing Shaft
	Crank Link Hinge Screw
134p 9117	Cylinder Screw
150р 9701	Hand Wheel and Pulley Shaft Screw
152E 9102	Cylinder Rock Shaft Connection Cap
	(large) Screw for 128018
161c 9117	Presser Bar Lifting Lever Extension
	Screw
171E 9117	Crank Connecting Rod Cap (upper)
	Screw for 128267
171E 9117	Cylinder Rock Shaft Connecting Rod
	Cap (lower) Screw for 125601
171E 9117	Cylinder Rock Shaft Connecting Rod
	Cap (upper) Screw for 128025
175E 9102	Cylinder Rock Shaft Connection Cap
	(small) Screw for 128018
175F 9102	Thread (upper) Controller Thread Guide
	Post Set Screw
176 _D 9117	Tension (under thread) Bracket Screw.
184 _D 9110	Presser Bar Lifting Lever Stop Screw
185н 9117	Needle Guard Holder Screw
185 _D 9117	Thread (under) Take-up Knife Holder
	Screw
190р 9117	Presser Foot Screw
198 _D 9109	Cylinder Rock Shaft Eccentric Set Screw
	for 128041
207 _F 9111	Needle Bar Connecting Stud Clamping
	Screw for 128117.
208E 9117	Thread Unwinder Thread Guide Screw
	for 225392
217ь 9117	Crank Connecting Rod Position Plate
017 0117	Screw for 128264
217р 9117	Cylinder Rock Shaft Connecting Rod
017 0117	Position Plate Screw for 128026
217р 9117	Thread (upper) Take-up Screw
220в 9117	Cylinder Rock Shaft Bushing (front) Set Screw
220p 9117	Needle Bar Thread Retainer Bracket
220D 9117	Screw for 128118
220р 9117	Thread (under) Take-up Thread Guard
220D 9111	Stop Screw for 128099

NO. PLATE	NAME
224л 9700	Cylinder Tape Guide (back) Screw
226p 9117	Thread (upper) Controller Thread Guide
	Screw
226р 9117	Thread (upper) Check Spring (left) Adjusting Plate Screw
226р 9117	Thread (upper) Check Spring (right) Adjusting Plate Screw
226p 9117	Thread (upper) Take-up Stripper Screw
226p 9117	Throat Plate Tape Guide Screw for
2200 0111	128326
228p 9702	Thread (under) Protector Screw
229р 9117	" (under) Pull-off Adjusting Screw
233р 9117	Cylinder End Cover Tape Guide Screw
9995 0117	for 128311
233р 9117	Cylinder Top Cover (front) Spring Screw for 128033
233р 9117	Needle Guard (back) Screw
233р 9117	" (front) Screw
233р 9117	Tension (under thread) Releaser Adjust-
	ing Screw
286р 9118	Arm Side Cover Thumb Screw
286р 9118	Face Plate Thumb Screw
304c 9121	Machine Screw Centre (left) for 128116.
307c 9140	" " (right) for 128116
316c 9118	Tension (upper thread) Releasing Shaft
000 0110	Stop Screw
330р 9118	Tension (upper thread) Bracket Thread
330р 9118	Eyelet Screw.
331p 9118	Thread (under) Take-up Stripper Screw Belt Guard (upper) Lock Spring Screw
331D 3118	for 128173
334р 9118	Thread (under) Nipper Spring Screw
335р 9118	" Take-up Thread Guard
	Spring Screw
337л 9131	Cylinder Tape Guide (front) Screw
337л 9131	Presser Foot Needle Guard Screw for 128321
337л 9131	Thread (upper) Oil Cup Screw
376р 9118	Tension (upper thread) Bracket Screw.
391р 9118	Cylinder Top Cover (front) Screw for
399р 9118	128309.
405p 9118	Looper Screw
409D 9118	for 128311
437c 9118	Arm Rock Shaft Bushing (back) Set
	Screw

NO. PLATE	NAME
440c 9701	Presser Bar (upper) Guide Bracket Set
	Screw for 128066
443c 9118	Thread (upper) Controller Lever Post Set Screw
445c 9122	Hand Wheel and Pulley Shaft Flanged
4100 3122	Bushing (left) Set Screw
447c 9118	Thread (upper) Check Spring Regulating
11/0 5110	Stud Set Screw for 128079
448c 9701	Feed Regulator Pawl Lever Set Screw
1100 0101	for 128047
448c 9701	Presser Bar Connecting Bracket Set
1100 0.01	Screw (long) for 128067
448c 9701	Machine Screw Centre (right) Set Screw
1100 0101	for 128116
452c 9122	Feed Lifting Lever Hinge Pin Set Screw
1020 0122	for 128309
452c 9122	Tension (upper thread) Releasing Shaft
1020 0122	Crank Set Screw for 128082
453c 9701	Feed Regulator Pawl Set Screw for
2000 0.02	128046
453c 9701	Presser Bar Connecting Bracket Set
	Screw (short) for 128067
456c 9101	Arm Rock Shaft Collar Set Screw for
	54921
460c 9118	Cylinder Top Cover (back) Hinge Pin
	Set Screw for 128309
462c 9118	Feed Lifting Eccentric Set Screw for
	128042
465c 9702	Thread (under) Nipper Cam Set Screw
	for 128086
465c 9702	Thread (under) Take-up Knife Set Screw
	for 128247
465c 9702	Thread (under) Take-up Set Screw for
	128096
465c 9702	Thread (upper) Controller Lever Hinge
	Stud Set Screw for 125567
563c 9118	Needle Bar Bushing (lower) Set Screw
563c 9118	" " (upper) Set Screw.
563c 9118	Presser Bar (lower) Bushing Set Screw.
620c 9118	Thread (under) Eyelet Set Screw
621 _D 9118	Face Plate Thread Guide Screw for
700- 0100	128318
726 _D 9102	tainer Screw for 128166
811E 9700	Cylinder Tape Guide (back) Roller Screw
OITE 9100	for 128314
966p 0117	Prosper Bar Lifting Lover Hings Serew

	NO. PLATE	NAME
	888c 9118	Arm Rock Shaft Bushing (front) Set
		Screw
	888c 9118	Hand Wheel and Pulley Shaft Bushing
		(right) Set Screw
	896E 9117	Crank Connecting Rod Cap (lower)
		Screw for 54616
	896E 9117	Feed Connecting Rod Cap Screw for
		128038
	896E 9117	Feed Lifting Lever Connecting Rod Cap
		Screw for 54953
	911E 9101	Arm Back Cover Latch Screw Stud for
		54915
	935р 9121	Machine Cushion Screw for 128116
	999F 9117	Thread (upper) Controller Lever Con-
	0001 0111	nection Hinge Screw (lower)
	999F 9117	Thread (upper) Controller Lever Con-
	333F 3117	nection Hinge Screw (upper)
	1125c 9118	Cylinder Peek Sheft Peek (upper)
	11200 9110	Cylinder Rock Shaft Bushing (back) Set
	1131c 9117	Screw
	1137E 9117	Tension Releasing Arm Hinge Screw
	1194E 9118	Thread (under) Take-up Thread Guard
	1149-0100	Hinge Screw.
	1143c 9109	Feed Eccentric Body Set Screw for
	1111 0118	128174
	1144 _D 9117	Tension (under thread) Releasing Lever
		Spring Screw
	1149ь 9702	Thread (under) Take-up Frame Screw
	1231л 9118	Cylinder End Cover Slide (front) Screw
		for 128311
]	1253c 9102	Cylinder Rock Shaft Crank Set Screw for
		128017
	1302р 9118	Cylinder Thread Guard Screw
	1319F 9118	Throat Plate Screw
]	1332ь 9117	Needle Bar Thread Retainer Spring
		Screw for 128118
]	l364c 9117	Thread (under) Take-up Stripper Bracket
		Screw
1	l364c 9117	Thread (under) Take-up Thread Guard
		Bracket Screw
1	1402D 9117	Cylinder Thread Evelet Screw
1	1407л 5563	Machine Thumb Screw, for 3 in, table
		(Accessories)
1	.408j 5563	Machine Thumb Screw, for 2 in, table
		(Accessories)
1	.443р 9101	Arm Back Cover Spring Screw for 54914
1	454c 9110	Looper (back) Carrier Clamping Screw
		for 128059

NO. PLATE	NAME
1454c 9110	Looper (front) Carrier Clamping Screw
	for 128061
1477р 9701	Cylinder End Cover Cap Screw for 128311
1492р 9117	Thread (upper) Take-up Stripper Bracket Screw
1498F 9111	Needle Set Screw for 54847
1513」 9121	Machine Screw Centre (left) Nut for 128116
1520л 9118	Needle Bar Connecting Link Hinge Stud Nut
1521E 9118	Tension Releasing Arm Connecting Rod Nut.
1538р 9101	Arm Back Cover Latch Screw Stud Thumb Nut for 54914
1543w 9118	Pressure Regulating Thumb Screw Lock Nut.
1547ј 9118	Tension (upper thread) Releasing Shaft Stop Screw Nut
1597E 9118	Crank Connecting Rod Ball Screw Stud Nut.
1597E 9118	Cylinder Rock Shaft Connecting Rod Ball Screw Stud (upper) Nut
1664E 9118	Cylinder Rock Shaft Connecting Rod Ball Screw Stud (lower) Nut
1700E 9118	Thread (upper) Controller Lever Connection Hinge Screw (upper) Nut
1722E 9122	Crank Connecting Rod Nut (lower) for 128264.
1722E 9122	Cylinder Rock Shaft Connecting Rod Nut (lower) for 128021
1722E 9122	Feed Lifting Lever Connecting Rod Hinge Screw Nut
1723E 9122	Crank Connecting Rod Nut (upper) for 128264
1723E 9122	Cylinder Rock Shaft Connecting Rod Nut (upper) for 128021
1735ј 9118	Feed Adjusting Screw Nut
1735л 9118	" Rod Connecting Link Hinge Screw Nut
2049 9110	Presser Bar Lifter Stop Pin (upper)
2102 9131	Tension (under thread) Disc
2102 9131	" (upper thread) Disc
2127 9115	Thread (upper) Check Spring (left) Adjusting Plate
2269 9110	Presser Bar Lifter Stop Pin (lower)

NO.	PLATE	NAME
2273	9121	Belt Guard (upper) Lock Spring Position
2213	9121	for 128173
4822	6375	Wrench for 1521 and 1547 (Accessories).
4879	9121	Chain Connecting Link
4882	9121	Treadle Shaft for 126252
6439	0121	Chain, 36 in. to 45 in., with 56864 and
0100		56865
8908	6375	Wrench for 1664, 1722 and 1723 (Acces-
		sories)
8909	9140	Wrench for 1513 (Accessories)
9842	9121	Machine Thumb Screw Spring Washer
		(Accessories)
14063	9140	Machine Thumb Screw Spring (Acces-
		sories)
17547	9131	Tension (under thread) Thread Guide
17547	9131	" (upper thread) Thread Guide
26026	6375	Screw Driver large (Accessories)
26276	9121	Presser Foot Hinge Pin for 128321
26485	6375	Screw Driver, small (Accessories)
27739	7234	Thread Unwinder Thread Cone (wood)
		for large cones
27795	9140	Machine Screw Centre (right) Set Screw
		Washer for 128116
28994	2116	Tape Holder (5 in. diam.) complete, for
		under the bench Nos. 55D, 36795,
		36796 and two wood screws 11/4 in.
		No. 10
32572	9131	Tension (under thread) Releasing Disc.
32572	9131	" (upper thread) Releasing Disc.
36795	2116	Tape Holder Body for 28994
36796	2116	" Cover for 28994
41128	9111	Hand Wheel and Pulley Shaft Bushing
		(right) Oil Pad (braided cotton)
42088	9121	Machine Cushion (felt) for 128116
42365	9111	Hand Wheel and Pulley Shaft Flanged
10000	0100	Bushing (left) Oil Pad (braided cotton)
42833	9102	Feed Regulator Pawl Lever Stud Spring
46111	9102	Face Plate Pin.
46478	9111	Needle Clamp Thread Guide for 54847.
50076p	9117	Tension (under thread) Releaser Hinge Screw
50083c	9701	Arm Rock Shaft Crank (back) Set Screw
		for 128006 and 128262
50084c	9122	Hand Wheel and Pulley Set Screw for
		128335
50116F	9117	Presser Bar Lifter Connecting Link Hinge
		Screw (long)

NO. PLATE	NAME
50128c 9117	Feed Dog Screw
50132w 9118	Pressure Regulating Thumb Screw
50135c 9701	Arm Rock Shaft Crank (front) Set Screw for 128007
50138F 9115	Thread (upper) Controller Set Screw for 125564
50150c 9701	Feed Rod Hinge Bracket Hinge Pin Set Screw for 128309
50150c 9701	Feed Rod Hinge Pin Set Screw for 128053
50150c 9701	Thread (under) Take-up Frame Cover Hinge Pin Set Screw for 128299
50223р 9117	Arm Back Cover Latch Hinge Screw for 54914.
50224c 9118	Arm Rock Shaft Bushing (intermediate) Set Screw
50326c 9131	Tension (under thread) Screw Stud for 59539
50326c 9131	Tension (upper thread) Screw Stud for 59539.
50415c 9117	Presser Bar Lifter Hinge Screw
50589c 9109	Cylinder Rock Shaft Eccentric Regulating Screw for 128041
50730c 9102	Cylinder Rock Shaft Connecting Rod Ball Screw Stud (lower) for 128025
50731c 9102	Cylinder Rock Shaft Connecting Rod Ball Screw Stud (upper) for 128026
50732c 9117	Feed Adjusting Screw (eccentric)
50733c 9117	" Rod Connecting Link Hinge Screw
50997c 9117	" Lifting Lever Connecting Rod Hinge Screw (eccentric)
50999F 9117	Cylinder End Cover Slide (back) Stop Screw
51043c 9122	Crank Connecting Rod Ball Screw Stud for 128267
51570c 9131	Tension (under thread) Regulating Thumb Nut for 59539
51570c 9131	Tension (upper thread) Regulating Thumb Nut for 59539
51818 9701	Tension Releasing Arm Roller and Screw Stud for 128083
*54612 —	Crank Connecting Rod Cap (lower) for 54616
*54613	Cylinder Rock Shaft Connecting Rod Cap (upper) for 125601
*54614	Crank Connecting Rod End Bearing (lower) for 54616

NO.	PLATE	NAME
*54616		Crank Connecting Rod Head (lower)
		Nos. 54612, 54614 and two 896E, for
		128264 and 128340
54620	9101	Cylinder Dowel Pin
*54625	0101	" End Cover Slide (back) for
01020		
54627	9102	128128
34027	9102	Cylinder End Cover Slide (front) Hinge
71001	0100	Pin for 128128
54664	9109	Cylinder Top Cover (back) Hinge Pin
		for 128309
54708	9112	Needle Bar (hollow) for 54846
54710	9111	" " Bushing (lower)
54710	9111	" " (upper)
*54711	9111	" Connecting Link for 128126.
54712	9110	" " " Hinge Stud
		for 128126
54716	9111	Needle Bar Thread Retainer Spring for
		128118
54722	9111	Presser Bar Spring Stud
54819	0111	" Foot Shank for 128321
54846		Needle Bar complete, Nos. 54708 and
04040		
54847	0111	54847
54847	9111	Needle Clamp with 46478 and two 1498F,
		for 54846
54873	9702	Tension (upper thread) Releasing Shaft
		Crank Link
54879	9143	Thread (upper) Controller Lever Con-
		nection
54897	9101	Arm Oil Cup
54913	9119	" Back Cover for 54914
54914		Arm Back Cover complete, Nos. 1538b,
		50223p, 54913, 54915, 54916 and two
		1443р
54915	9101	Arm Back Cover Latch with 911E, for
	0202	54914
54916	9101	Arm Back Cover Spring for 54914
54919	9101	" Rock Shaft Bushing (intermediate)
54921	9101	" " Collar with two 456c
*54925	9101	Collar with two 45bc
04920		Crank Connecting Rod (rod only) for
F1010		128264
54940	-	Feed Lifting Lever Connecting Rod Cap
-10-0	0100	for 54953
54953	9109	Feed Lifting Lever Connecting Rod with
*10*5		54940 and two 896E, for 128122
54958	9102	Feed Regulator Friction Spring
54968	9112	Hand Wheel and Pulley Shaft Bushing
		(right)

NO.	PLATE	NAME
54970	9101	Hand Wheel and Pulley Shaft Washer.
54977	9111	Needle Guard Holder
54989	9702	Tension (upper thread) Releasing Shaft
*55032	9702	Cylinder Rock Shaft Connecting Rod
55052		End Bearing (upper) for 125601
55034	9101	Crank Connecting Rod Position Plate
55054	3101	for 128264
55034	9101	Cylinder Rock Shaft Connecting Rod
00001	3101	Position Plate for 128026
55084	9110	Presser Bar (lower)
*55165	5110	Cylinder End Cover Slide (front) for
00100		128128
55184	9101	Face Plate Thread Guide for 128318
56016	9150	Arm Side Cover
56864	9121	Chain Hook (large) for 6439
56865	9121	" " (small) for 6439
59534	9131	Tension (under thread) Spring
59536	9131	" (upper thread) Spring
59537	9131	" (under thread) Spring Bushing
00001	0101	(large)
59537	9131	Tension (upper thread) Spring Bushing
00001	0101	(large)
59538	9131	Tension (under thread) Spring Bushing
00000	0101	(small)
59538	9131	Tension (upper thread) Spring Bushing
		(small)
59539		Tension (under thread) Screw Stud
		50326c with 51570c
59539		Tension (upper thread) Screw Stud
		50326c with 51570c
61121	9115	Thread (under) Pull-off Position Pin for
		128086
63505	9121	Belt Guard (upper) Hinge Pin for 128173
63824	9131	Tension (under thread) Releasing Lever
		Spring
66707	9121	Machine Cushion Screw Washer for
		128116
67425	9122	Crank Connecting Rod Ball Screw Stud
		Nut Lock Washer
120341	6375	Tweezers, curved (Accessories)
120344	6375	Oiler (copper plated) with 120345 (Acces-
renovas pvv.		sories):
120345	6375	Oiler Spout, 5 in. long, for 120344
125564	9115	Thread (upper) Controller Lever with
		50138F
125566	9115	Thread (upper) Controller Lever Hinge
		Stud

NO.	PLATE	NAME
125567	9115	Thread (upper) Controller Lever Post
		with 465c
125568	9101	Thread (upper) Take-up
125601		Cylinder Rock Shaft Connecting Rod
		End Bearing (upper) 55032 with 54613
		and two 171E, for 128026
	Nos	126249 то 126251 гов 126252
126249	9137	Treadle
126250	9140	Spring
126251	9137	" Stand
126252	9137	Treadle complete, Nos. 4882, 126249 to
		126251 and two wood screws 1 in. No.
		16
*128001		Arm
128002	9119	" Rock Shaft
128003	9101	" " Bushing (back)
128004	9101	" " " (front)
128006	9122	" " Crank (back) with two
		50083c, for 128021
128007	9109	Arm Rock Shaft Crank (front) with two
		50135c
128013	9101	Cylinder End Cover Lock Spring for
		128311
128014	9150	Cylinder Rock Shaft for 128124
128015	9102	" " Bushing (back)
128016	9102	" " " (front)
128017	9102	" " Crank with two
		1253c
128018	9102	Cylinder Rock Shaft Connection with
		128019, 128020 and two each 152E and
		175E, for 128124
*128019		Cylinder Rock Shaft Connection Cap
120010		(large) for 128018
*128020		Cylinder Rock Shaft Connection Cap
120020		(small) for 128018
100001	0150	
128021	9150	Cylinder Rock Shaft Connecting Rod
		complete, Nos. 1722E, 1723E, 128022,
100000		128025 and 128026
128022		Cylinder Rock Shaft Connecting Rod
		(rod only) for 128021
*128023		Cylinder Rock Shaft Connecting Rod
		Cap (lower) for 128025
*128024		Cylinder Rock Shaft Connecting Rod
		End Bearing (lower) for 128025

NO.	PLATE	NAME
128025		Cylinder Rock Shaft Connecting Rod
		Head (lower) Nos. 50730c, 128023.
		128024 and two 171E, for 128021
128026		Cylinder Rock Shaft Connecting Rod
		Head (upper) Nos. 217p, 50731c,
		55034 and 125601, for 128021
128027		Cylinder Rock Shaft Eccentric for 128041
128028	9102	"Thread Eyelet for 128139
128030	9102	" " Guard
128031	9103	" " Tube
128032	9103	" Top Cover (back) for 128309
128033	9103	" " (front) with 233p
	0200	and 128034, for 128309
128034	9109	Cylinder Top Cover (front) Spring for
120001	3103	128033
128038	9112	Feed Connecting Rod with 128039 and
120000	3112	two 896E, for 128124
*128039		Feed Connecting Rod Cap for 128038
*128040		" Eccentric for 128041
128041	9109	Feed Eccentric (adjustable) complete,
120011	3103	Nos. 1980, 50589c, 128027, 128040 and
		190174 1900, 50589C, 128027, 128040 and
128042	9109	128174
120012	3103	for 128122
128043	9112	Feed Lifting Lever
128044	9102	" " Hinge Pin
128045	9109	" " " Hinge Pin " Regulator for 128125
128046	9109	" " Powl with to 472
128047	9150	rawi with two 453c
128048	9102	Lever with 448C
128049	9102	Stud.
128050	9112	Shart
128050	9102	nou
128051	9102	Connecting Link (left)
128052	9102	
128054	9111	finge bracket with 50150c.
128054	9102	Imge Im
128058	9110	
128059	9110	Looper (back)
128060	9110	Carrier with 1455C
128061	9110	(110111)
128062	9110	Carrier with 1454C
120002	3111	Needle Guard (back) for ¼ in. gauge
128063	9111	and below
120000	3111	Needle Guard (front) for ¼ in. gauge
128064	9111	and below
128065	9150	" (upper)
		(upper)
18411—3		

NO.	PLATE	NAME
128066	9110	Presser Bar (upper) Guide Bracket with
		440c
128067	9701	Presser Bar Connecting Bracket with
		448c and 453c
128068	9110	Presser Bar Lifter
128069	9110	" " Connecting Link
128070	9103	" Lifting Lever
128071	9112	" " Extension
128072	9103	" " Spring (flat)
128075	9110	Tension (under thread) Bracket
128076	9701	" " Releaser
128077	9103	" " Releasing Lever
128078	9131	" " " Pin
128078	9131	" (upper thread) Releasing Pin
128079	9103	" " Bracket with two
120010	0100	447c
128080	9701	Tension (upper thread) Bracket Thread
120000	0.01	Eyelet (double)
128081	9131	Tension (upper thread) Bracket Thread
120001	5101	Eyelet Screw Washer
128081	9131	Thread (under) Take-up Stripper Screw
120001	3131	Washer
128082	9702	Tension (upper thread) Releasing Shaft
120002	3102	Crank with 452c
128083	9143	Tension Releasing Arm with 51818
128084	9143	" " Connecting Rod
128085	9110	Thread (under) Eyelet
128086	9702	" "Nipper Cam with 61121
120000	9102	and two 465c
128087		Thread (under) Nipper Cam Oil Pad
120001		(felt) for 128089
128088		Thread (under) Nipper Cam Oil Pad
128088		Holder for 128089
100000	9110	Thread (under) Nipper Cam Oil Pad
128089	9110	Holder 128088 with 128087
128090	9110	Thread (under) Nipper Spring (lower)
128090	9702	" " (upper)
128091	9115	" Pull-off
128092	9113	" Separator Thread Re-
128094	9102	tainer (right) for 128166
128095	9102	Thread (under) Separator Thread Guide
128090	9102	for 128166
128096	9115	m 1 / 1) m 1 111 / 405
128096	9113	" " Stripper
128097	9111	Thread (under) Take-up with two 465c. " " Stripper " " Bracket
128098	9115	" " Thread Guard
120099	9119	with 220p
		WIGH 220D

NO.	PLATE	NAME
128100		Thread (under) Take-up Thread Guard
120100	0110	Bracket
128101	9111	Thread (under) Take-up Thread Guard
120101	0111	Spring
128105	9115	Thread (under) Take-up Frame Cover
120100	9110	Hinge Pin for 128298
128106	9115	Thread (warmer) Controller
128107	9115	Thread (upper) Controller
128107		" " Thread Guide
128108	9115	
100100	0115	Post
128109	9115	Thread (upper) Check Spring (left)
128110	9115	" " (right)
128111	9115	Ad-
		justing Plate
128112	9101	Thread (upper) Check Spring Regulating
		Stud
128113	9101	Thread (upper) Take-up Stripper
128114	9101	" " " Bracket
128116	9119	Machine Base with 304c, 307c, 448c,
		1513 _J , 27795, two each 935 _D , 42088,
		66707 and three wood screws $1\frac{1}{2}$ in.
		No. 12
128117	9111	Needle Bar Connecting Stud with 207E,
		for 128118
128118		Needle Bar Connecting Stud complete
120110		for 128126, Nos. 220p, 1332p, 54716,
		128117, 128119 and 128120
100110		
128119	9111	Needle Bar Thread Retainer for 128118
128120	9701	Dracket for
		128118
128122		Feed Lifting Eccentric 128042 with 54953,
		for 128125
*128124		Cylinder Rock Shaft 128018 with 128014,
		128038 and 128041, for 128125
128125		Hand Wheel and Pulley Shaft 128340
		with 128045, 128122 and 128124
128126		Needle Bar Connecting Link 54711 with
		54712 and 128118
128128	9102	Cylinder End Cover Slide (back) 54625
120120	0102	with 54627 and 55165, for 128311
128139		Cylinder Thread Eyelet 128028 with
120100		128166
128165	9702	Tension (upper thread) Releasing Shaft
120100	0102	Spring
128166	9102	Thread (under) Separator with 128094,
120100	0102	128095, 128167 and two 726p
		120099, 120101 and two 720D

NO.	PLATE	NAME
128167	9102	Thread (under) Separator Thread Re-
		tainer (left) for 128166
128171	9119	Belt Guard (lower) for 128173
128172	9119	" (upper) for 128173
128173		Belt Guard complete, Nos. 331p, 2273,
		63505, 128171, 128172, 743382 and
		three wood screws 1 in. No. 10
*128174		Feed Eccentric Body with two 1143c,
		for 128041
128238	9702	Thread (under) Protector
*128243	9143	" Take-upFramefor128298
128246	9702	" Take-up Knife
128247	9702	" " " Holder
		with 465c
128256	9701	Needle Guard (back) for $\frac{9}{32}$ in. and $\frac{5}{16}$ in.
		gauges
128257	9701	Needle Guard (front) for $\frac{9}{32}$ in. and $\frac{5}{16}$
		in. gauges
128262	9122	Arm Rock Shaft Crank (back) with two
		50083c, for 128264
128264	9150	Crank Connecting Rod complete, Nos.
		217р, 1722е, 1723е, 54616, 54925,
		55034 and 128267
*128265		Crank Connecting Rod Cap (upper) for
		128267
*128266		Crank Connecting Rod End Bearing
		(upper) for 128267
*128267		Crank Connecting Rod Head (upper)
		Nos. 51043c, 128265, 128266 and two
		171E, for 128264
128298		Thread (under) Take-up Frame complete,
		Nos. 128105, 128243 and 128299
*128299	9143	Thread (under) Take-up Frame Cover
		with 50150c, for 128298
*128309		Cylinder with 452c, 460c, 50150c, 54664,
		128032, 128033 and two 391p
128310	9150	Cylinder End Cover for 128311
128311		Cylinder End Cover complete, Nos.
		128128, 128310, 128312, two 233b,
		1477p, 128013, 128313, three 12311 and
*****	0501	four 405p
128312	9701	Cylinder End Cover Cap for 128311
128313	9700	Tape Guide 101
40000	050	128311
128314	9700	Cylinder Tape Guide (back) with 811F
		and 128315

NO.	PLATE	NAME
128315	9700	Cylinder Tape Guide (back) Roller for
100010	0700	128314
128316	9700	Cylinder Tape Guide (front)
128317	9150	Face Plate for 128318
128318		Face Plate complete, Nos. 621p, 55184
		and 128317
128319	9700	Feed Dog, 16 teeth (18 teeth to the inch)
128320		Presser Foot Plate for 128321
128321	9700	Presser Foot (hinged) complete, for 1/8
		in. to $\frac{5}{16}$ in. gauges, Nos. 26276, 54819,
		128320 and two each 337 _J and 128322
128322	9700	Presser Foot Needle Guard for 128321
128324	9702	Thread (upper) Oil Cup with 128325
128325	9702	" " Pad (felt) for
		128324
128326	9700	Throat Plate with 226D, 128327 and
120020	0.00	128328, for 128319, for $\frac{1}{8}$ to $\frac{5}{16}$ in.
		gauges
128327	9700	Throat Plate Tape Guide (left) for 128326
128328	9700	" " (right for 128326
*128334	9700	Hand Wheel for 128335
128335	9137	Hand Wheel and Pulley complete, Nos.
128555	9137	128334, 128337 and two 50084c
100000	01.10	
128336	9143	Hand Wheel and Pulley Shaft for 128340
*128337		Pulley, 27/8 diam., for 128335
128340		Hand Wheel and Pulley Shaft 128336 with 54616, for 128125
128388	9701	Hand Wheel and Pulley Shaft Flanged
120000	3101	Bushing (left)
200383c	0140	Thread Unwinder Spool Rest Rod Set
2000000	3140	Screw for 202490
201018c	0140	Thread Unwinder Spool Rest Set Screw
2010160	9140	for 225395
201696л	0140	Thread Unwinder Thread Guide Lock
2010903	9140	Nut for 225398
202400	2052	Thread Unwinder Spool Stand with
202490	8953	200383c, for 225398
005000	0050	Thread Unwinder Spool Rest Rod for
225388	8953	
		225398
	Nos.	225390 то 225392 гог 225398
225390	7234	Thread Cone Holder, for inverted cones
225391	8953	Thread Unwinder Thread Guide
225392	8953	" " " Rod
		with 208E and 225393
225393	9140	Thread Unwinder Thread Guide Rod
		Washer for 225392

NO.	PLATE	NAME
225395	8953	Thread Unwinder Spool Rest (for two spools) with 201018c, for 225398
225398	8953	Thread Unwinder complete, for Four Spools Nos. 201696J, 202490, 225388, 225392, two 225395, four 225391 and three wood screws ½ in. No. 12
743382	9121	Belt Guard (upper) Lock Spring for 128173

Genuine Singer Needles and their Containers are marked with the Company's Trade Mark "SIMANCO."

Needles in Containers marked

"For Singer Machines"
are not Singer made needles. 2

ILLUSTRATIONS OF PARTS FOR MACHINE No. 148-6

PLATE 2116-ONE-HALF SIZE


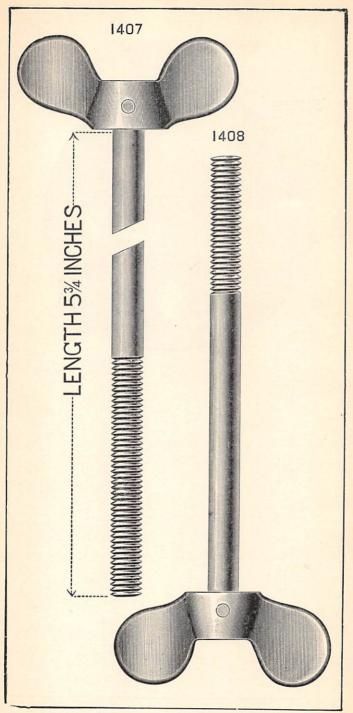




PLATE 5563-FULL SIZE



From the library of: Superior Sewing Machine & Supply LLC

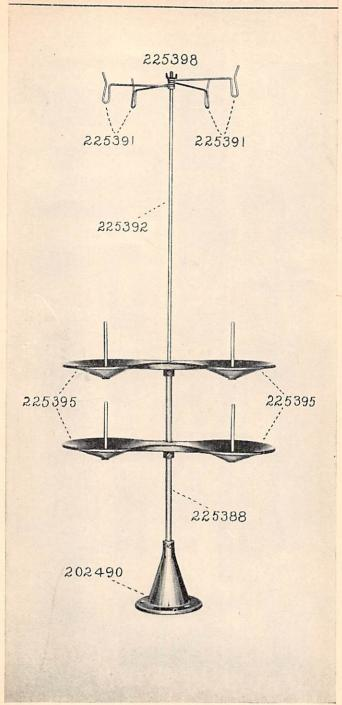


From the library of: Superior Sewing Machine & Supply LLC



From the library of: Superior Sewing Machine & Supply LLC

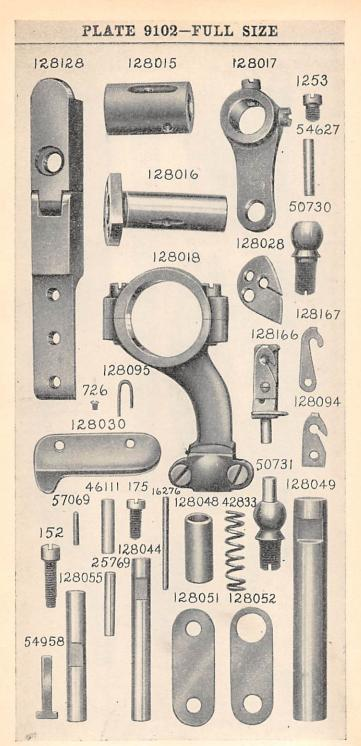
PLATE 8953-ONE-SIXTH SIZE




From the library of: Superior Sewing Machine & Supply LLC

PLATE 9101-FULL SIZE - 1 lag 55034 54620 50729 55184


From the library of: Superior Sewing Machine & Supply LLC



From the library of: Superior Sewing Machine & Supply LLC

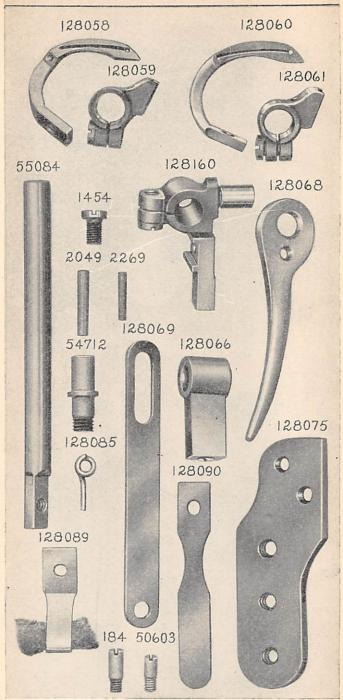


From the library of: Superior Sewing Machine & Supply LLC



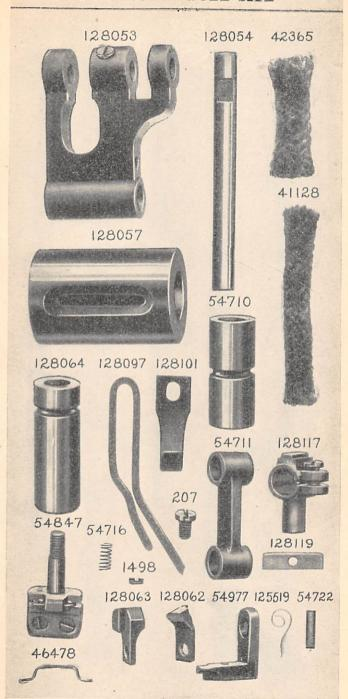
From the library of: Superior Sewing Machine & Supply LLC

PLATE 9110-FULL SIZE



From the library of: Superior Sewing Machine & Supply LLC


PLATE 9111-FULL SIZE



From the library of: Superior Sewing Machine & Supply LLC

PLATE 9112-ONE-HALF SIZE 128050 128056 54708 128071 128043 128038 54968

From the library of: Superior Sewing Machine & Supply LLC



From the library of: Superior Sewing Machine & Supply LLC


PLATE 9117-FULL SIZE 50733 51004 907 1144 1332 50223 50116 108 50128 176 1364 219 208 1402 226 220 233

PLATE 9118-FULL SIZE SECTION AND DESCRIPTIONS 描 鷂 335 50594

From the library of: Superior Sewing Machine & Supply LLC

PLATE 9119-ONE-FOURTH SIZE 128002 128136

From the library of: Superior Sewing Machine & Supply LLC



From the library of: Superior Sewing Machine & Supply LLC

PLATE 9122-FULL SIZE

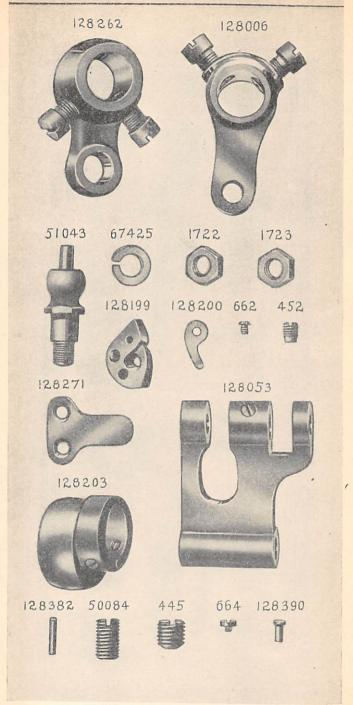

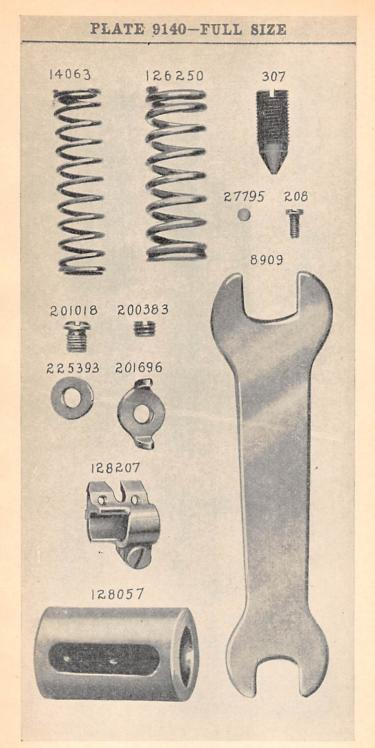


PLATE 9131-FULL SIZE 鰮

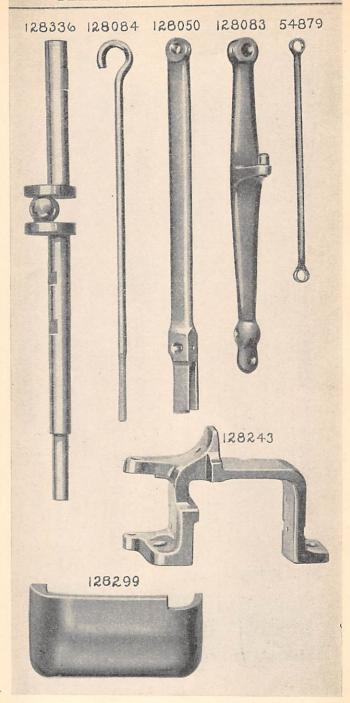
PLATE 9137-ONE-FOURTH SIZE





From the library of: Superior Sewing Machine & Supply LLC

PLATE 9143-ONE-HALF SIZE

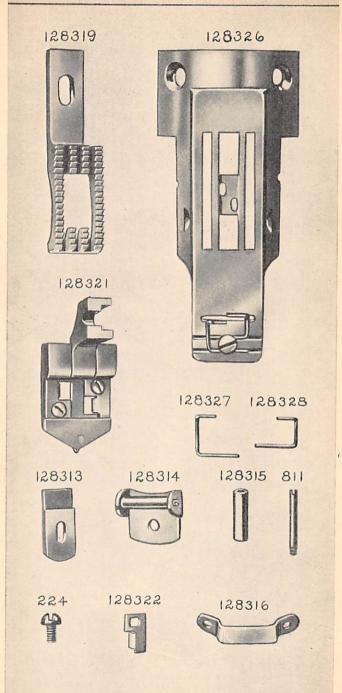



From the library of: Superior Sewing Machine & Supply LLC

PLATE 9150-ONE-HALF SIZE 128014 128021 128264 128065 128047 128317 128310 56016

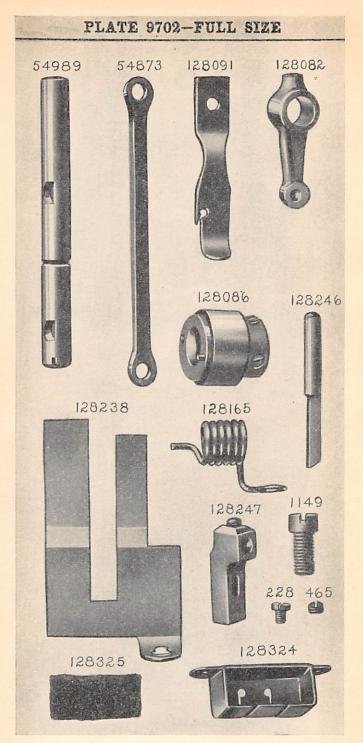
From the library of: Superior Sewing Machine & Supply LLC

PLATE 9700-FULL SIZE





From the library of: Superior Sewing Machine & Supply LLC



From the library of: Superior Sewing Machine & Supply LLC

